
The second seco

Find the balls!

Unit Preview; FIND IT in the unit: balls

ANIT



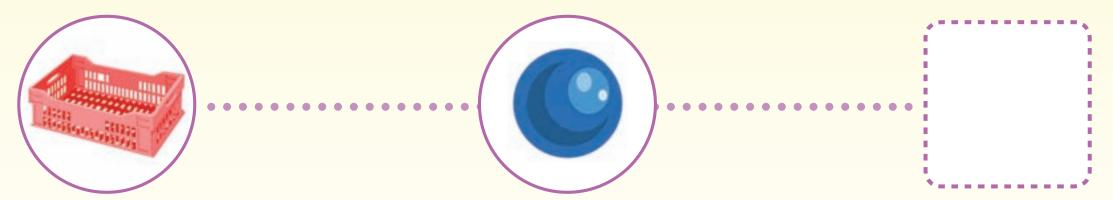
Vocabulary Presentation: scissors, markers, shelves, books Language Presentation: What are these? They are (scissors). Review: What is this? It is (a book).


2

•¹⁰⁻¹⁷
• 3 • Listen and say. Find and match.



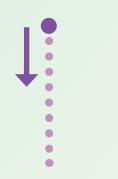









5 Listen and say. Trace numbers, count, and match.









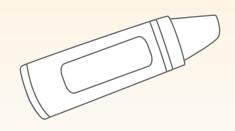


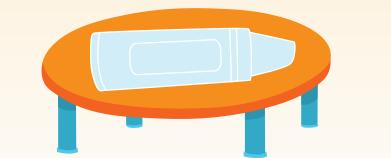


UNIT 7

5


6 Trace, color and count. Then match.



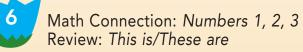








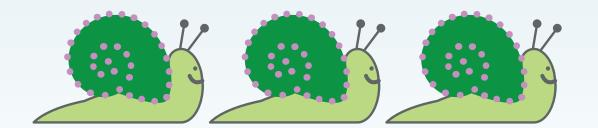


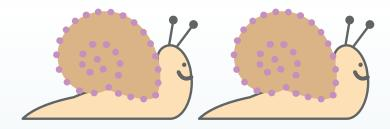





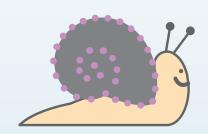


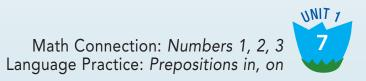














8 Cut out. Listen, match, and paste.



Pre-reading Practice: Visual Discrimination; Review colors

 \cap

8



Your turn. Draw and color.





Draw and color.







Values: Respect the teacher and listen. Vocabulary Practice: shelves, scissors, markers, books, box; **FIND IT:** box



10 Look closely. Color the frame around the snail's trail.

Critical Thinking: Snails make trails. Science Words: *snail, trail*

12

What are these?



